#stayinworkout #stayhomestayactive

The School Games Organiser network and Active Derbyshire are working together to create and publish a weekly programme of activities to help support schools to assist parents and carers to maintain an active routine for children and young people whilst at home or when socially distancing in essential care.

The weekly activities will be sport themed and include golf, football, tennis, orienteering, athletics, cricket, gymnastics, boccia, netball and badminton. All activities have been developed so everyone can have a go using equipment found in the home and in whatever space you have available.

Children and young people should engage in moderate-to-vigorous intensity physical activity for an average of at least 60 minutes per day across the week. This weekly resource will give simple ideas on how to be physically active with a different sport theme for 30 minutes each day. For ideas on how to achieve the remaining 30 minutes please visit Active Derbyshire website or contact your local School Games Organiser by clicking on their logo within this resource.

This pack contains a schedule of suggested activity challenges for the week and daily activity cards. You do not have to do them in the suggested order or in fact do them all, if you really enjoy one day there is nothing stopping you doing that activity every day! However, if you do the personal challenge, we would encourage you to have a go at it each day and aim for improvement. There will be a virtual competition each Friday, details of how to enter are shown on the schedule page and on the Friday activity card. The competition will be run at district and county level. There will be prizes for schools with the highest percentage of entries based on pupils on roll, certificates for all entrants and a prize draw after the last week for those who have entered 100% of the virtual competitions. Please make sure that all activities are carried out in a safe manner.

We are very interested to receive your feedback so we can continue to do what works well but also make amendments to future weeks to ensure the resource is relevant and useful. Please send any feedback to <u>derbyshireschoolgames@Activederbyshire.org.uk</u>















For additional challenges and ideas on how to keep physically active visit the Active Derbyshire website or your School Games Organiser page.

Active Derbyshire and the SGOs cannot be responsible for any risk associated with activities suggested. Please click <u>here</u> for more details.

INTRODUCTION TO



Watch this BBC video from Get Inspired.

Want to find out more?



WRITE DOWN WHAT YOU KNOW ALREADY?

30mins

Toe Taps

THE HISTORY OF THE GAME

Football is an invasion game that is believed to have begun in England as early as 1170. Football is played by both males and females around the world. Sheffield Football Club is the oldest football club in the world. Preston were the first ladies' team to play an international football game against Paris after World War One. Football continues to be one of the most popular sports played around the world.

When did football begin in England?

Who was the first ladies' football team?

SOME FAMOUS PLAYERS



David Beckham (England)

Find out more....

How many times did David Beckham play for England and how many goals did he score?



Steph Houghton (England)

Find out more...

What teams has Steph Houghton played for?



Cristiano Ronaldo (Portugal)

Find out more...

How many hat-tricks has Ronaldo scored?



Pass Shoot ____ Goal Head _____ Volley _____ **Kick ups**



SOME KEY WORDS IN FOOTBALL

Find out what these words mean



Toe Taps

Stand behind the ball, place one foot (toes) on the top of the ball then tap the ball with the alternate foot. Keep tapping the ball with alternate feet.



Lunges

Start in a standing position, step forward with one leg, bend the knees and go as low to the ground as possible



Sit Ups

Lie on your back with your knees bent and your feet flat on the floor. Place your finger tips behind your ears. Brace your abs and then raise your body up towards your knees, with your shoulders lifted off the floor. Head always looking straight, no chin on chest and do not pull the head forward.



Shuttle Run

Run back and forth between two points. Repeat this for the time limit.



Dribble Slalom

Place some markers on the floor, dribble the ball in and out of the markers.

Wall Sit

Start by standing about two feet away from a wall with your back against the wall. Slide your back down the wall until your hips and knees bend at a 90-degrees. Keep your shoulders, upper back and back of your head against the wall. Evenly distribute your weight throughout your whole foot.



Press Ups

Lie on the floor face down and place your hands shoulder width apart while holding your torso up at arms length. Then lower yourself downward until your chest almost touches the floor as you inhale. Breathe out and press your upper body back up to the starting position while squeezing your chest.



Wall Pass

Pass the ball against the wall as many times as you can in the time limit. Try using alternate feet or one touch passing.



Star Jumps

Begin in a relaxed stance with your feet shoulder width apart and hold your arms close to the body. To initiate the move, squat down halfway and explode back up as high as possible. Fully extend your entire body, spreading your legs and arms away from the body.



Leg Raises

Lay down flat on your back, raise both legs in the air. Bring one leg down towards the floor aiming to stop one inch above the ground. Bring this leg back up to the starting position then change leg.

SECONDARY



Virtual competition

Activity overview

Design your own football kit and/or show us your best football trick (you can enter one, or both competitions). When complete, submit your entry to the competition here before 9am Friday 15th May 2020. Earn points for your school and download your certificate and if you enter all Friday virtual competitions you will be entered into a prize draw. Equipment needed

Paper & colouring pencils, computer (optional)

Football (or rolled-up socks, tennis ball, home made paper ball, or balloon)

School Games value focus Passion and determination



Active Derbyshire and the SGOs cannot be responsible for any risk associated with activities suggested. Please click here for more details.

MONDAY MOVERS

Physical literacy/skills

SPORT THEME

Activity overview

Dribbling development -Improve your dribbling skills Passing development - Improve the accuracy of your passing

Equipment needed

Ball: Football, or rolled-up socks, tennis ball, home made paper ball, or balloon Objects to dribble around: Books, cones, shoes, clothes, saucepans, waterbottles, plant pots

School Games value focus Self-belief

RESOURCE PRODUCED IN PARTNERSHIP BETWEEN

TUESDAY CHALLENGE

FOOTBALL

Personal challenge

Activity overview

Keepy-up challenge - How many kick-ups can you do? In it to bin it challenge - Shoot the ball into a target in the least number of attempts

Equipment needed

Ball: Football, or rolled-up socks, tennis ball, home made paper ball, or balloon Target: Bin, or washing basket

School Games value focus

For additional challenges and ideas on how to keep physically active visit the Active Derbyshire website or your School Games Organiser page.

Honesty









WEDNESDAY WORKOUT

U Links to numeracy/literacy

Circuit training - Complete the

ten-station workout. (All stations

can be completed in the same

Activity overview

location)

ball, or balloon


Determination











Beat the object - Get past the object in as few touches as possible Quiz - Test your football knowledge by completing the quiz

Ball: Football, or rolled-up socks, tennis ball, home made paper ball, or balloon wash basket, or plastic bowl **Quiz**: Paper and pen

Determination and Honesty

Equipment needed Ball: Football, or rolled-up socks,

Problem solving

THURSDAY THINKING

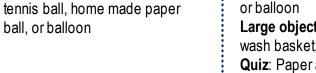
Activity overview

Equipment needed

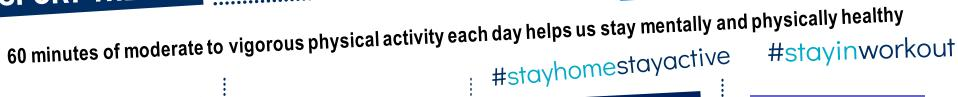
Large object: Bin, chair, saucepan,

School Games value focus

FRIDAY FUN



School Games value focus



MONDAY MOVERS

Dribbling Development

MONDAY MOVERS

pass through two objects

Physical literacy/skills

ACTIVITY

Passing Development

Physical literacy/skills

ACTIVITY

- Create a slalom course using objects (water bottles, etc)
- Dribble the ball in and out of the objects (or cones).
- Once you have got the hang of this, try doing the activity using different parts of the foot, i.e.: laces, inside, or outside of the foot

Start 🛛 🤇

EQUIPMENT NEEDED

- Football or rolled-up socks, tennis ball, home made paper ball, or balloon
- Objects to create a slalom course books, cones, shoes, clothes, saucepans, waterbottles, plant pots



How can you demonstrate selfbelief throughout this challenge?

By continuing to develop your own technique

MAKEIT EASIER...

Move the objects further apart. Remove the objects, dribble up and down in a straight line.

MORE OF A CHALLENGE

Move the objects closer together, add more objects, time how long it takes to complete. Add in moving objects, try using weaker foot.

MAKEITINCLUSIVE

Use a different ball, dribble in a straight line or in any direction.

LEAD OTHERS

T each your household how to dribble the ball. T urn it into a competition to see who can dribble the fastest.



Keep the ball close to the feet, use the inside and outside of the foot.

foot. EQUIPMENT NEEDED

- Football or rolled-up socks, tennis ball, home made paper ball, or balloon
- Markers to pass through (shoes, cereal box etc)

Develop your passing accuracy by trying to



How can you demonstrate selfbelief throughout this challenge?

By continuing to develop your own technique

MAKE IT EASIER...

Move the markers further apart so you have a bigger target to pass through.

MORE OF A CHALLENGE

Move the markers closer together, add multiple markers and pass and move to each set.

MAKEITINCLUSIVE

Adapt the type of ball, use bright coloured markers, roll the ball with your hands.

LEAD OTHERS

Teach your household how to pass the football.

I TOP TIPS

Use the inside of the foot to pass the ball and place your non kicking foot next to the ball.

Why not try this now?

- Have a go at some more dribbling drills <u>https://www.youtube.com/watch?v=jwlHc9rz7yo</u>
- Practice your turns to beat defenders <u>https://www.youtube.com/watch?v=Kq8yGgtKwfl</u>

TUESDAY CHALLENGE

Keepy-Up Challenge

Personal Challenge

ACTIVITY

Complete as many kick-ups as possible.



EQUIPMENT NEEDED

Football (or rolled-up socks, tennis ball, home made paper ball, or balloon)



How can you demonstrate honesty throughout this challenge?

Demonstrate honestyby counting the number of keepy-ups correctly

MAKE IT EASIER...

Use a bigger ball, use a balloon, drop the ball onto your foot to start.

MORE OF A CHALLENGE

Use a smaller ball, use an obscure object that you can find, use alternate feet every time you kick the ball.

MAKEIT INCLUSIVE

Try doing as many kick-ups as possible whilst sitting down, use the head, or hands to keep the ball up.

I FAD OTHERS

Challenge your household. Do keepy-ups as a team.

TOP TIPS Use lots of space to keep the ball up

Why not try this now?

https://www.facebook.com/pg/PalmerSchoolOfExcellence/videos/?ref=page_internal

ACTIVITY

Personal Challenge

TUESDAY CHALLENGE

Kick the ball into the bin in the fewest number of attempts.



EQUIPMENT NEEDED

- Football (or rolled-up socks, tennis ball, toilet roll, paper ball)
- Bin, wash basket, marked out target



How can you demonstrate honesty throughout this challenge?

Count all attempts even if you miss the target

MAKEIT EASIER ...

Move closer to the target, have a bigger target, aim for a lower target.

MORE OF A CHALLENGE

Move further away from the target, have a smaller target, aim for a higher target.

MAKEITINCLUSIVE

Throw the ball into the bin or roll to a target on the floor.

LEAD OTHERS

Challenge your household.

TOP TIPS Try to use your laces to generate power

Why not try this now?

> Kick the ball off the wall into the bin or create your own challenge

In it to bin it

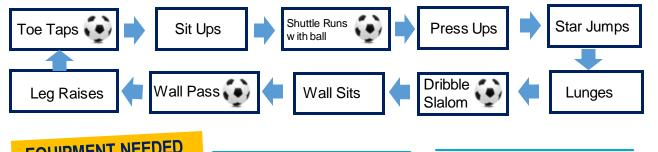
WEDNESDAY WORKOUT

Football Fitness Circuit



ACTIVITY

Complete the ten-station circuit, work for one minute on each station and rest for 30 seconds between each activity. Try to complete the whole circuit twice.



EQUIPMENT NEEDED

- Football (for those with a 💿), or rolled-up socks, tennis ball, paper ball, or toilet roll
- A wall or fence

TOP TIPS- Keep hydrated, drink water between each station. Warm up and cool down to prevent injury.

Why not try this now?

- > Try the exercises listed on http://www.thefa.com/womens-girls-football/get-involved/soccercise
- Workout your brain using <u>https://plprimarystars.com/</u>



How can you

demonstrate

determination

challenge?

Keep going all the way until

tired.

the end even if you become

throughout this



MAKEIT EASIER ..

Work for a shorter length of time and rest for longer between each station. Only complete the circuit once.

MORE OF A CHALLENGE

Work for a longer length of time and rest for a shorter period of time. Complete the circuit more than two times. Complete the circuit, but can you be imaginative and include the ball in each of the stations?

MAKEITINCLUSIVE

Move the ball with a hand if needed, try the exercise sitting down, hold on to a chair, or wall for balance, modify the movement, travel at a slow speed.

LEAD OTHERS

Get your whole household to complete the circuit. Create your own circuit and give it a go.

THURSDAY THINKING

Beat the Object

THURSDAY THINKING

Problem solving

Quiz Time

Problem solving

ACTIVITY

• Place two objects in your way (bins), get past these objects in as few touches as possible



EQUIPMENT NEEDED

- Football (or rolled-up socks, toilet roll, paper ball)
- Two large objects (bins/chairs etc)



How can you demonstrate determination throughout this challenge?

Keep trying to beat the object until you do it in as little touches as possible

MAKE IT EASIER...

Have less objects in the way, make the object smaller, have more space between objects.

MORE OF A CHALLENGE

Have more objects in the way, make the objects bigger, have less space between objects.

MAKEITINCLUSIVE

Use a different ball, use flat objects to move around, move with the ball in your hands.

LEAD OTHERS

Get those you live with to be moving defenders instead of using objects.

ACTIVITY



EQUIPMENT NEEDED

Pen / pencil and paper

15mins

Can you answer these football themed questions? (see appendix for questions)

How can you

challenge?

the quiz

throughout this

demonstrate honesty

Complete this task without

any help from other sources

TOP TIPS Pre-empt the questions and do some research before starting

MAKE IT EASIER...

Use the internet to find out the answers.

MORE OF A CHALLENGE

Set yourself a time limit for completing the questions.

MAKEITINCLUSIVE

Why not phone a friend, or family member to help you complete the task.

LEAD OTHERS

Set your own quiz and challenge friends and family

TOP TIPS If you don't have a football use a tennis ball or some rolled up socks

Why not try this now?

Keep your brain active and try the premier league quiz-<u>https://www.youtube.com/watch?v=K8OQ8fYIY9U</u>

FRIDAY FUN

Kit Design

Virtual competition

ACTIVITY

- Use the template in the appendix (or your own) to design your own football kit for your school, favourite team or your own team
- When complete, submit your entry to the competition <u>here</u> before 9am Friday 15th May 2020.
 Earn points for your school and download your certificate and if you enter all Friday virtual competitions you will be entered into a prize draw

EQUIPMENT NEEDED

- Pencil, colouring pencils, paper (computer optional)
- Use the template if you wish



How can you demonstrate passion throughout this challenge?

Design a kit that you would be proud to wear

MAKE IT EASIER...

Use your favourite team's kit as a guide.

MORE OF A CHALLENGE

Make a 3D model and send your design in. Design a badge too.

MAKE IT INCLUSIVE

Use a computer to design your kit. Tell someone your design for them to draw.

LEAD OTHERS

Get everyone in your household to design a shirt.

От

TOP TIPS Look at existing football kits for ideas

Why not try this now?

Create your own team badge, design your own football stadium, design your own football boots.

ACTIVITY

Virtual competition

0

FRIDAY FUN

- Practice and perform your best football trick
- When complete, submit your entry to the competition at <u>www.activederbyshire.org.uk/forms/view/sgvc</u> before 9am Friday 15th May 2020. Earn points for your school and download your certificate and if you enter all Friday virtual competitions you will be entered into a prize draw

EQUIPMENT NEEDED

- Football (or rolled-up socks, toilet roll, paper ball)
- Device to record your trick



15mins

How can you demonstrate determination throughout this challenge?

By continuing to try the trick even if it does not work first time

TOP TIPS Practice before filming

Why not try this now?

Learn some new tricks using this link <u>https://www.youtube.com/watch?v=ZJvVihqO1NM</u>

MAKEIT EASIER...

Unbelievable Tekkers

Perform an easier trick, break down the trick into sections.

MORE OF A CHALLENGE

Perform a harder trick.

MAKE IT INCLUSIVE

Perform a skill with a ball. Use a different object. Show us your movement skill without a ball.

LEAD OTHERS

T each your trick to someone else in the household.

Quiz Questions

<u>Easy</u>

- 1. Which football team plays its home games at Wembley?
- 2. Where do you usually find football news in a newspaper?
- 3. Which country has won the World Cup the most times?
- 4. What is the name of the white dot right in the middle of a football pitch?
- Which of these is not a popular children's football magazine? (a) Match (b) Goal (c) Kick

<u>Harder</u>

- 1. Who was England's manager at the 2010 World Cup?
- 2. In what year did England win their first and only World Cup?
- 3. At which team did Wayne Rooney start his professional football career?
- 4. Which footballer has 'written' the most books?
- 5. Which team has been in the top English league for longer than any other?



<u>Tricky</u>

- 1. What does the title of the magazine called FourFourTwo mean?
- 2. Which country calls football 'calcio'?
- 3. Which footballer's wife has not written a book? (a) Beckham (b) Gerrard (c) Rooney
- 4. Before South Africa, how many World Cups had been played in Africa?
- 5. What football team does the author of the Foul Play books, Tom Palmer support?

Super tough

- 1. Where was the first ever World Cup held in 1930?
- 2. Where does the word 'soccer' come from?
- 3. Which was the last team to win the English league before the Premier League was born?
- 4. Which African country is featured in Tom Palmer's book, Off Side?
- 5. What team does Prince William support?

Answers: (Easy) 1. England 2. The back page 3. Brazil 4. centre spot 5. (b) Goal (Harder) 1. Fabio Capello 2. 1966 3. Everton 4. David Beckham 5. Arsenal (Tricky) 1. a team formation 2. Italy 3. (b) Gerrard 4. Ghana 5. Arsenal (Tricky) 1. a team formation 2. Italy 3. (b) Gerrard 4. Ghana 5. Arsenal (Tricky) 1. a team formation 2. Italy 3. (b) Gerrard 4. One 5. Leeds United 4. Ghana 5. Aston Villa



For additional challenges and ideas on how to keep physically active visit the Active Derbyshire website or your School Games Organiser page.

Active Derbyshire and the SGOs cannot be responsible for any risk associated with activities suggested. Please click <u>here</u> for more details.